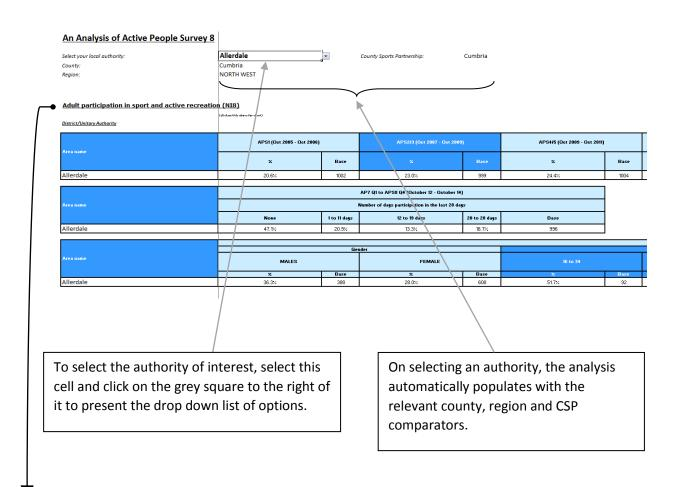
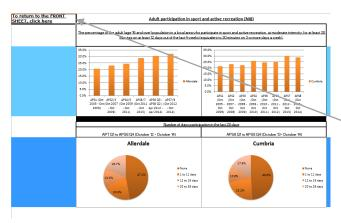
A simple guide to RSN online spreadsheets - An Analysis of Active People Survey 8

The attached spreadsheet is a Rural Services Network analysis of the Active People Survey 8. It is intended to support those in our member authority areas to access the data relevant to them, and to provide a simple charting tool to present this information.

All data comes from Sport England - www.sportengland.org, where a complete description of the Active People Survey process and results can be obtained.





Clicking on the section title on the FRONT SHEET, takes the user to the corresponding chart sheet. The top left cell on the chart sheet can then be used to navigate back to the FRONT SHEET.

Adult participation in 30 minutes, moderate intensity sport (14 years of age and over)

1 session a week (at least 4 sessions of at least moderate intensity for at least 30 minutes in the previous 28 days)

(click on title above for chart)

District/Unitary Authority

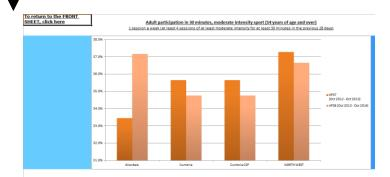
Area nume	APS7 (Oot 2012 - Oot 2013)		APS8 (Oct 2013 - Oct 2014)			
	×	Base	×	Base	Statistically significant change from APS 7	
Allerdale	33.5%	521	37.2%	500	No Change	
		•		•		

County

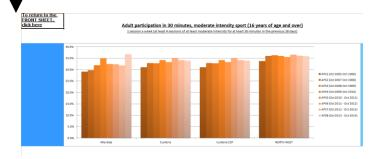
Area name	APS7 (Oct 2012 - Oct 2013)		APS8 (Oct 2013 - Oct 2014)			
	×	Base	×	Base	Statistically significant change from APS 7	
Cumbria	35.6%	3051	34.8%	3018	No Change	

County Sport Partnership (CSP)

Area name	APS7 (Oct 2012 - Oct 2013)		APS8 (Oct 2013 - Oct 2014)			
	×	Base	×	Base	Statistically significant change from APS 7	
Cumbria	35.6%	3051	34.8%	3018	No Change	



• Adult participation in 30 minutes, moderate inte 1 session a week (at least 4 sessions of at least moderate intensity for at least 30 minutes in the previous 28 days) <u>District/Unitary Authority</u>	iisity sport (10 years or age airc	(click an title above for c	hert)		
Area name	APS1 (Oct 2005-Oct 2006)		APS2 (Det 2007-Det 2008)		
	×	Base	×	Base	
Allerdale	29.1%	1008	29.8%	502	
<u>County</u> Area name	APS1 (Oct 2005-Oct 2006)		APS2 (Det 2007-Det 2008)		
	*	Base	×	Base	
Cumbria	31.1%	6076	32.9%	3034	
County Sport Partnership (CSP)					
Area name	APS1 (Oct 2005-Oct 2006)		APS2 (Oct 2007-Oct 2008)		
	×	Base	×	Base	



I hope this helps and the spreadsheet provides a useful snapshot of the situation in your area. If you have any comments or suggestions, please contact dan.worth@sparse.gov.uk